

Meet Your ExactPack®





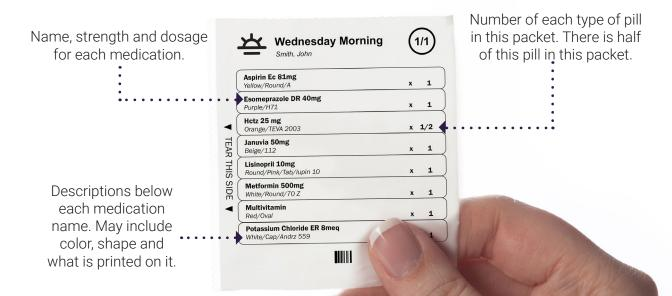
Welcome to ExactCare!

We are excited to be a part of your health care team to provide you with your medications and help you improve your health!

This guide will walk you through how to use your ExactPack.

Your medication routine just got simpler

Your ExactPack helps you know what medications you are taking and when.



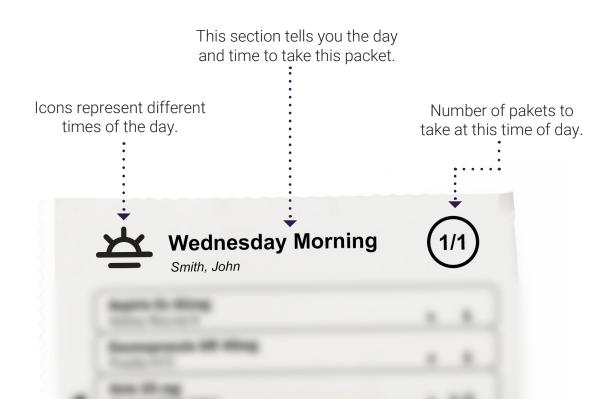
STEP 1

Your medications are sorted by the day and time you should take them.

Look at the **top of your packet** for the day, time of day and icon, and number of packets to make sure you are taking the right packet(s) for that day and time.

If you take more than eight medications for a certain time of day, you may have more than one packet for that time of day.





STEP 2 ······

4

Tear the packet away from the other packets by

谷

tearing on the straight edge.

(3)


STEP 3 ······

(2)

To get your medication out of the packet, **tear from the the side** where it says "Tear this side."

Large Print





Let us know if you need your packet in larger print!

Questions? Call us or visit our website

1-877-355-7225

www.exactcare.com